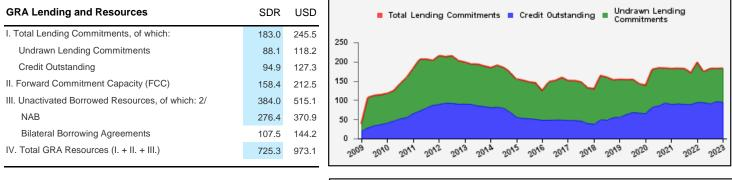


Weekly Report on Key Financial Statistics

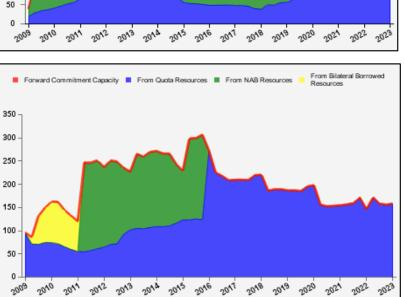
Table 1. Key Indicators 1/

as of March 24, 2023

(In billions of SDRs, unless indicated otherwise)



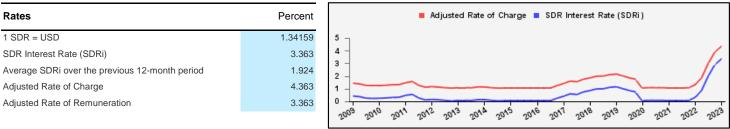
Forward Commitment Capacity (FCC)	SDR	USD
I. Usable resources (a) + (b)	300.9	403.6
(a) Fund quota resources	300.9	403.6
(b) Fund borrowed resources		
II. Undrawn balances under GRA lending commitments	88.1	118.2
Precautionary 3/	61.8	83.0
Non-precautionary	26.3	35.3
III. Uncommitted usable resources (I - II)	212.7	285.4
IV. Repurchases one-year forward	24.1	32.4
V. Repayments of borrowed resources one-year forward	1.3	1.7
VI. Prudential balance	77.2	103.5
VII. Forward commitment capacity (III + IV - V - VI) 4/	158.4	212.5
(a) From Quota resources	158.4	212.5
(b) From NAB resources		
(c) From Bilateral Borrowed resources		



2021

2023

2013



5003

1/ Figures highlighted in blue changed from previous issued report; -- Indicates zero value, zero indicates amounts less than SDR 0.05 billion. Totals may not add due to rounding.

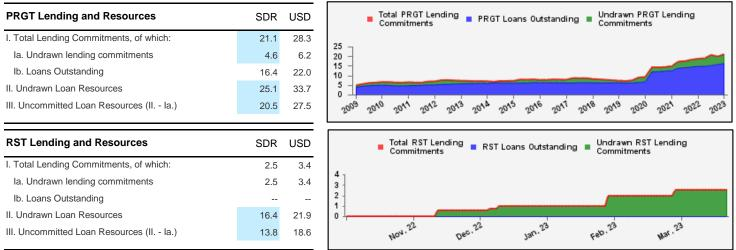
2/ Excludes 20% prudential balance and borrowing lines of participants/members that are currently not in the FTP; for the NAB, also excludes borrowing lines of participants that have not yet adhered to the NAB as well as any outstanding NAB claims and undrawn committed resources under current NAB-eligible arrangements.

3/ Undrawn balances under arrangements treated as precautionary by the authorities.

4/ In the event of activation of the NAB and/or bilateral borrowed resources, the FCC is modified to take account of additional usable resources under these arrangements (which exclude a prudential balance and non-FTP members).

Table 1. Key Indicators (continued) 1/

as of March 24, 2023 (In billions of SDRs, unless indicated otherwise)

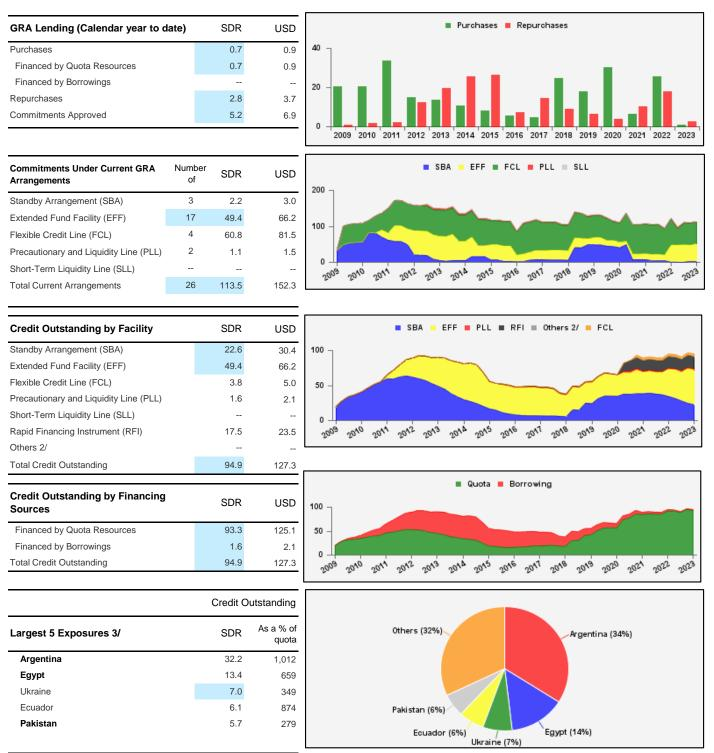


1/ Figures highlighted in blue changed from previous issued report; -- Indicates zero value, zero indicates amounts less than SDR 0.05 billion. Totals may not add due to rounding.

Table 2a. Use of GRA Resources 1/

as of March 24, 2023

(In billions of SDRs, unless indicated otherwise)



1/ Figures highlighted in blue changed from previous issued report; -- Indicates zero value, zero indicates amounts less than SDR 0.05 billion. Totals may not add due to rounding.

2/ Includes outstanding credit under the former Compensatory Financing Facility; for the chart also includes outstanding credit under the former

Emergency Post Conflict and Natural Disaster Assistance policy.

3/ Members with current arrangements are bolded.

Table 2b. Current Financial Arrangements (GRA)

as of March 24, 2023 (In millions of SDRs, unless indicated otherwise) 1/

Member	Amount	Americat	Amount	Credit Outs	standing	Period of Arrangement	
	Amount Commited	Amount Undrawn	Amount — Drawn	Amount 2/	As a % of Quota	Effective Date	Expiration Date
Standby Arrangement (3)	2,238	1,452	786	1,609			
Armenia 3/	129	129		354	275	12-Dec-22	11-Dec-25
Georgia 3/	210	210		469	223	15-Jun-22	14-Jun-25
Serbia	1,899	1,113	786	786	120	19-Dec-22	18-Dec-24
Extended Fund Facility (17)	49,376	24,868	24,509	58,205			
Argentina	31,914	14,414	17,500	32,241	1,012	25-Mar-22	24-Sep-24
Bangladesh	1,646	1,411	235	590	55	30-Jan-23	29-Jul-26
Barbados	85	71	14	336	356	07-Dec-22	06-Dec-25
Benin	323	178	144	227	183	08-Jul-22	07-Jan-26
Cameroon	322	110	212	212	77	29-Jul-21	28-Jul-24
Costa Rica	1,237	619	619	988	268	01-Mar-21	31-Jul-24
Egypt	2,350	2,089	261	13,420	659	16-Dec-22	15-Oct-26
Gabon	389	192	197	752	348	28-Jul-21	27-Jul-24
Jordan	1,146	161	985	1,465	427	25-Mar-20	24-Mar-24
Kenya	1,248	497	752	752	139	02-Apr-21	01-Jun-24
Mauritania	43	32	11	11	8	25-Jan-23	24-Jul-26
Moldova	396	292	104	294	170	20-Dec-21	19-Apr-25
Pakistan	4,988	1,950	3,038	5,662	279	03-Jul-19	30-Jun-23
Papua New Guinea	456	412	44	44	17	22-Mar-23	21-May-26
Seychelles	74	13	61	91	396	29-Jul-21	28-Mar-24
Sri Lanka	2,286	2,032	254	1,042	180	20-Mar-23	19-Mar-27
Suriname	473	394	79	79	61	22-Dec-21	21-Dec-24
Flexible Credit Line (4)	60,764	60,764		3,750			
Chile 3/	13,954	13,954				29-Aug-22	28-Aug-24
Colombia 3/	7,156	7,156		3,750	183	29-Apr-22	28-Apr-24
Mexico 3/	35,651	35,651				19-Nov-21	18-Nov-23
Peru 3/	4,004	4,004				27-May-22	26-May-24
Precautionary and Liquidity Line (2)	1,134	1,050	84	771			
Jamaica 3/	728	728		546	143	01-Mar-23	28-Feb-25
North Macedonia	407	323	84	224	160	21-Nov-22	20-Nov-24
Total Current GRA Arrangements (26)	113,513	88,134	25,379	64,334			

Memorandum Items:

Credit outstanding from members without current arrangement and outright disbursements.30,531Total Credit Outstanding.94,866

1/ -- Indicates zero value, zero indicates amounts less than SDR 0.5 million. Totals may not add due to rounding.

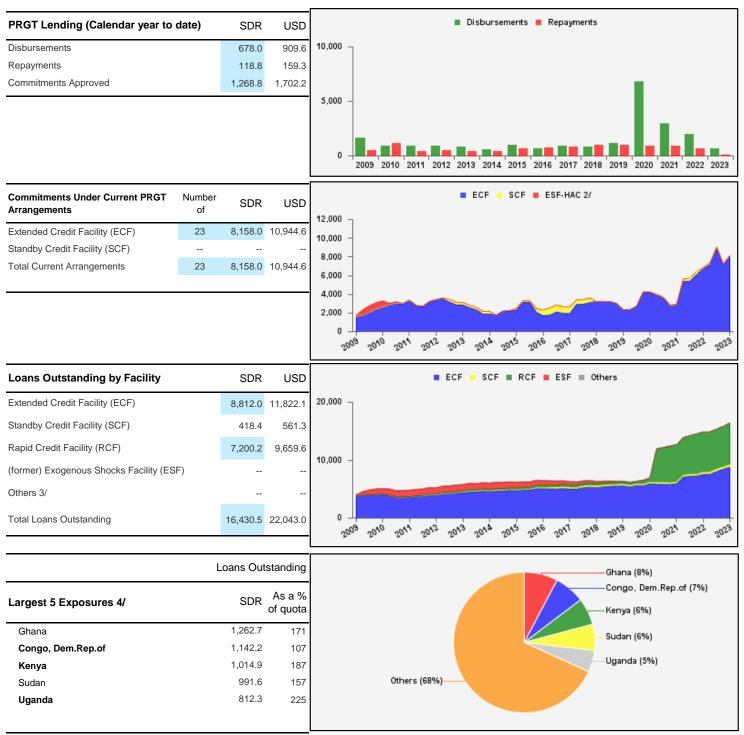
2/ Includes Credit Outstanding under expired arrangements and outright disbursements.

3/ The undrawn commitment of the arrangement is treated as precautionary by the authorities.

Table 3a. Use of Concessional PRGT Resources 1/

as of March 24, 2023

(In millions of SDRs, unless indicated otherwise)



1/ Figures highlighted in blue changed from previous issued report; -- Indicates zero value, zero indicates amounts less than SDR 0.05 million. Totals may not add due to rounding.

2/ The last commitment under the old ESF-HAC Facility expired on December 3, 2011.

3/ Includes outstanding and overdue loans under the (former) Structural Adjustment Facility and Trust Fund.

4/ Members with current arrangements are bolded.

Table 3b. Current Financial Arrangements (PRGT)

as of March 24, 2023 (In millions of SDRs, unless indicated otherwise) 1/

Member	Amount	Amount	Amount	Loans Outstanding		Period of Arrangement	
	Amount Committed	Amount Undrawn	Amount — Drawn	Amount 2/	As a % of Quota	Effective Date	Expiration Date
Extended Credit Facility (23)	8,158	4,639	3,519	9,373			
Bangladesh	823	705	117	460	43	30-Jan-23	29-Jul-20
Benin	161	89	72	304	245	08-Jul-22	07-Jan-26
Cabo Verde	45	23	23	46	195	15-Jun-22	14-Jun-2
Cameroon	161	55	106	797	289	29-Jul-21	28-Jul-24
Chad	393	224	168	556	397	10-Dec-21	09-Dec-24
Congo, Dem.Rep.of	1,066	457	609	1,142	107	15-Jul-21	14-Jul-24
Congo, Rep. of	324	130	194	227	140	21-Jan-22	20-Jan-2
Gambia	71	5	66	96	154	23-Mar-20	22-Jun-23
Guinea-Bissau	28	26	2	32	114	30-Jan-23	29-Jan-20
Kenya	570	119	451	1,015	187	02-Apr-21	01-Jun-24
Liberia	155	70	85	193	75	11-Dec-19	10-Dec-23
Madagascar	220	73	147	653	267	29-Mar-21	28-Jul-24
Mauritania	21	16	5	238	185	25-Jan-23	24-Jul-26
Moldova	198	95	103	201	117	20-Dec-21	19-Apr-2
Mozambique	341	227	114	445	196	09-May-22	08-May-2
Nepal	282	204	79	253	161	12-Jan-22	11-Mar-2
Niger	197	79	118	362	275	08-Dec-21	07-Dec-24
Papua New Guinea	228	206	22	285	108	22-Mar-23	21-May-26
Sierra Leone	124	31	93	363	175	30-Nov-18	29-Jun-23
Somalia	253	14	239	239	146	25-Mar-20	24-Dec-23
Tanzania	796	680	115	513	129	18-Jul-22	17-Nov-2
Uganda	722	271	451	812	225	28-Jun-21	27-Jun-24
Zambia	978	838	140	140	14	31-Aug-22	30-Oct-28
Total Current PRGT Arrangements (23)	8,158	4,639	3,519	9,373			
Memorandum Items:							
Credit outstanding from members without	current arrangement	and outright loan	S.	7,057			
Total Credit Outstanding.		-		16,431			

1/ -- Indicates zero value, zero indicates amounts less than SDR 0.5 million. Totals may not add due to rounding.

2/ Includes Loans Outstanding under expired arrangements and outright loans.

Table 4a. Use of RST Resources 1/

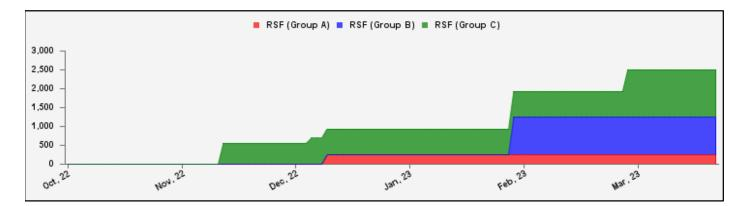
as of March 24, 2023

(In millions of SDRs, unless indicated otherwise)

RST Lending (Calendar year to date)	SDR	USD
Disbursements		
Repayments		
Commitments Approved	1,574.4	2,112.1

Commitments Under Current RST Arrangements by Interest Rate Group 2/	Number of	SDR	USD
Resilience and Sustainability Facility (Group A)	1	240.3	322.4
Resilience and Sustainability Facility (Group B)	1	1,000.0	1,341.6
Resilience and Sustainability Facility (Group C)	3	1,270.2	1,704.1
Total Current Arrangements	5	2,510.5	3,368.1

RST Commitments 3/



Loans Outstanding by Interest Rate Group	SDR	USD
Resilience and Sustainability Facility (Group A)		
Resilience and Sustainability Facility (Group B)		
Resilience and Sustainability Facility (Group C)		
Total Loans Outstanding		

1/ Figures highlighted in blue changed from previous issued report; -- Indicates zero value, zero indicates amounts less than SDR 0.05 million. Totals may not add due to rounding.

2/ The RSF has a tiered interest rate structure that differentiates financing terms across groups of countries (Group A, B, and C) with lower income members benefiting from more concessional terms. For details of the RST's tiered interest rate structure see IMF Policy Paper No. 2022/013

3/ On October 12, 2022, the IMF's Managing Director announced that the RST has become operational, and the first RSF arrangement was approved on November 14, 2022.

Table 4b. Current Financial Arrangements (RST)

as of March 24, 2023

(In millions of SDRs, unless indicated otherwise) 1/

Member 2/	Amount Committed	Amount Undrawn	Amount — Drawn	Loans Outstanding		Period of Arrangement	
				Amount 3/	As a % of Quota	Effective Date	Expiration Date
Resilience and Sustainability Facility (Group A) (1) 4/	240	240					
Rwanda	240	240				12-Dec-22	11-Dec-25
Resilience and Sustainability Facility (Group B) (1) 4/	1,000	1,000					
Bangladesh	1,000	1,000				30-Jan-23	29-Jul-26
Resilience and Sustainability Facility (Group C) (3) 4/	1,270	1,270					
Barbados	142	142				07-Dec-22	06-Dec-25
Costa Rica	554	554				14-Nov-22	31-Jul-24
Jamaica	574	574				01-Mar-23	28-Feb-25
Total Current RST Arrangements (5)	2,511	2,511					
Memorandum Items:							
Credit outstanding from members without current arrange	ement.						
Total Credit Outstanding.							

1/ -- Indicates zero value, zero indicates amounts less than SDR 0.5 million. Totals may not add due to rounding.

2/ Details of members' concurrent GRA and/or PRGT arrangements are on Table 2b and Table 3b respectively, except for those members with a RSF that was approved concurrently with a Policy Coordination Instrument (PCI) or Policy Support Instrument (PSI) which are non-financing instruments.

3/ Includes Loans Outstanding under expired arrangements, if applicable.

4/ Under the Resilience and Sustainability Facility's (RSF) tiered interest rate structure that differentiates financing terms across groups of countries, interest is charged on credit outstanding for Group A, B, and C countries at the SDR interest rate +55 basis points, +75 basis points, and +95 basis points respectively. For details of the RST's tiered interest rate structure see IMF Policy Paper No. 2022/013.